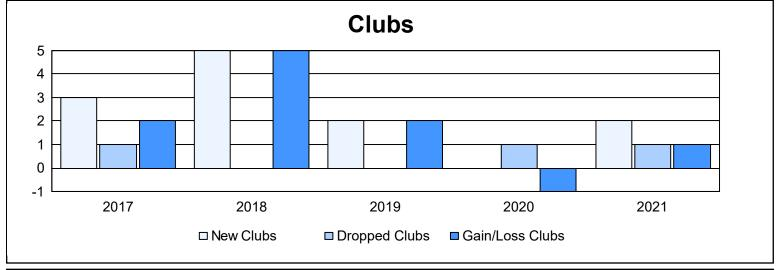
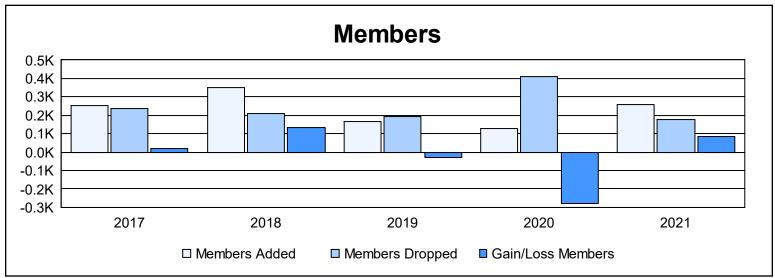
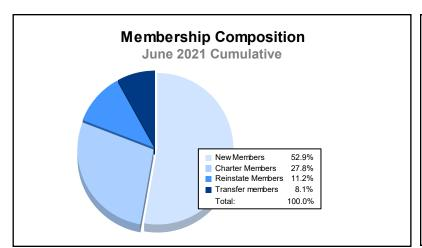
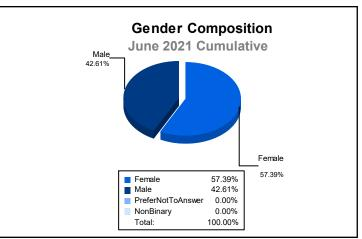
District 310 E As of June 2021 Cumulative

Year	New Clubs	Dropped Clubs	Gain/ Loss Clubs	New Members	Charter Members	Reinstate Members	Transfer Members	Total Member Added	Total Members Dropped	Gain/ Loss Members
2016-2017	3	1	2	148	78	22	3	251	234	17
2017-2018	5	0	5	225	119	1	3	348	212	136
2018-2019	2	0	2	108	48	6	3	165	195	-30
2019-2020	0	1	-1	86	14	14	14	128	408	-280
2020-2021	2	1	1	137	72	29	21	259	177	82
Average	2	1	2	141	66	14	9	230	245	-15









MBR0065 Page 2 of 2 5/10/2022 2:53:48AM